



a conversation with your Google Assistant. Just start by saying "Ok Google" to start the lights and streaming the latest blockbuster. Or, prepare for movie night by dimming recipe, or check your commute to work. Listen to your favorite song, find a delicious brownie devices around your home -- simply by using your voice. manage everyday tasks, and easily control smart You can stream music, find answers on Google Search, Panasonic SC-GA10 has the Google Assistant built in.

Smart Speaker meets Hi-Fi


Quick Start Guide

Panasonic



F1117MH2018

1-428lZQT



Just start with, "Ok Google"

"Play some jazz"

"Play some dance music on the living room speakers" "What's the latest news?"

"Set a timer for 15 minutes"

"Tell me about my day"

Google, Google Home, Google Play, Chromecast built-in and other related marks and logos are trademarks of Google Inc. Apple and the Apple logo are trademarks of Apple Inc., registered in the U.S. and other countries. App Store is a service mark of Apple Inc., registered in the U.S. and other countries.

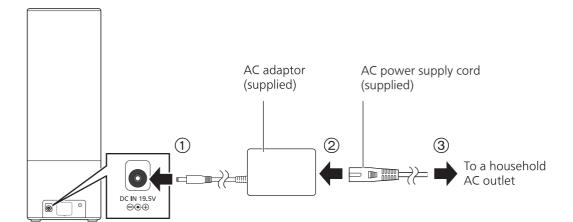
The product names, service names, service marks, trademarks, trade names and logos are the property of their respective owners.

(Availability and performance of certain features, services and applications are device- and network-dependent and may not be available in all countries/regions; subscription(s) may be required, and additional terms, conditions and/or charges may apply. The Google Assistant is not available in all languages or countries/regions.)

Get connected

Connect AC adaptor and AC power supply cord.

- Download and open the "Google Home" app on a phone or tablet.
 - Set up SC-GA10 by following the on-screen instructions.





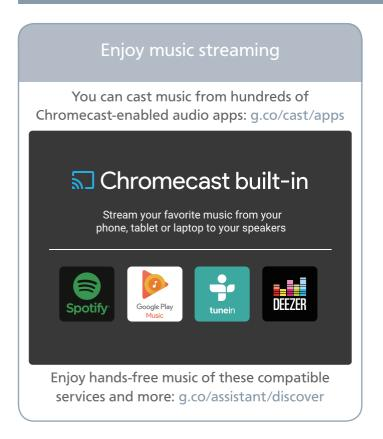


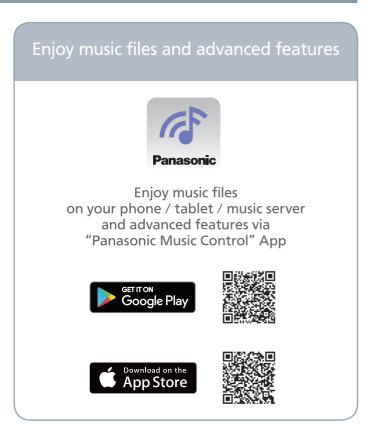


Visit: https://www.google.com/cast/setup/



Enjoy music





Other smart features

