

Label: [BLANK] Not used/Blu-ray/DVD/DVD REC/HOME THTR/ GAME/COMPUTER/VCR/CABLE/SATELLITE/DVR/

o si a catalo da catalo da

LCD TV

items shown

• (AAA)

English

Español

Caution

and off.

function key.

Remote Control.

screen menu.

Audio Programming

15 USB - Viewing from USB

tune channels

next channel

details

function.

12 Channel Numbers - Directly

13 SLEEP - Accesses the sleep time

17 EXIT - Exit from the menu screen.

14 FAVORITE - Accesses the Favorites channel.

19 RETURN - Press to Return to previous menu.

20 COLOR KEY - Red/Green/Blue/Yellow key for various

16 Channel Up / Down (CH ~ / ~) - Press to switch to the last or

18 INFO - Displays TV status information as well as program

marca Panasonic.

P

- CAMERA/MONITOR/AUX/RECEIVER/MEDIA CTR/ MEDIA EXT/OTHER ·Select "Not used" for any back-panel input that has no device connected to it. Afterward, the input will be
- skipped when pressing INPUT, for your convenience. •The input labels can be changed at any time from the TV's setup menu.
- Adjust the Clock (Set clock) When done, select $\ensuremath{\mathsf{NEXT}}$ and press $\ensuremath{\mathsf{OK}}$ to go to the next step.
- 6 Complete the First time setu

Congratulations! You are done The First time setup can be repeated at any time. Press MENU and select SETUP; then "First time setup" To watch TV via a Cable box, Satellite receiver, or any

other source (DVD, DVR, gaming device, etc.), press the **INPUT** button and select the appropriate input.

Humidity: 20 % - 80 % RH (non-condensing) Specifications are subject to change without notice.
 The On-Screen Menu and figures in this manual may differ vibet the fore the read and figures. Some USB devices or USB HUB may not be used with this TV.

Reset to default" will be

graved out if no changes

are made in the following menus: "Picture", "PC

"Closed caption"

adjustments". "Audio" and

Limited Warranty Coverage

Party:

Contac

Source:

LCD T

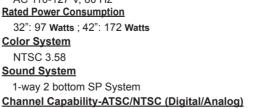
Up 46" (d On-Site or Carry-in Service Limited Warranty Limits And Exclusions

not exclusive, but are for illustration only.) ALL EXPRESS AND IMPLIED WARRANTIES, INCLUDING THE WARRANTY OF MERCHANTABILITY, ARE LIMITED TO THE PERIOD OF THE LIMITED WARRANTY. Some states do not allow the exclusion or limitation of incidental or consequential damages, or limitations on howlong an implied warranty lasts, so the exclusions may not apply to you. This warranty gives you specific legal rights and you may also have others rights which vary from state to state. If a problem with this product develops during or after the warranty period, you may contact your dealer or Service Center. If the problem is not handled to your satisfaction, then write to the warrantor's Consumer AffairsDepartment at the addresses listed for the warrantor PARTS AND SERVICE (INCLUDING COST OF AN ON-SITE SERVICE CALL, WHERE APPLICABLE) WHICHARE NOT COVERED BY THIS LIMITED WARRANTY ARE YOUR RESPONSIBILITY.

to acts of God.

32": 30.7" × 21.5" × 9.9" (779 mm × 545 mm × 250 mm)

will be made by Panasonic Canada Inc. Viera TV Viera T



-ANTENNA

GROUND CLAMPS

LEAD-IN WIRE

DISCHARGE UNIT (NEC SECTION 810-20)

CONDUCTORS (NEC SECTION 810-21)

Rated Power Consumption 32": 97 Watts ; 42": 172 Watts

Sound Output

VHF/UHF: 2 - 69, CATV: 1 - 135

42": 40.2" × 26.7" × 10.7" (1020 mm × 677 mm × 270 mm)

Temperature: 32° F - 95° F(0°C to 35°C)

32" : 5W+5W ; 42" : 8W+8W

Dimensions (Including Stand)

<u>Net Weight</u> (Including Stand)

slightly from the product. • USB Flash Memory format : FAT32.

32": 22.1lb. (10kg)

Operating Conditions

42": 32.0lb. (14.5kg)

- ess OK to proceed to next screen i
- Help information

ation duid

Menu Picture settings Audio settings

Timer (Sleep, On/Off timer)

26) CAUTION: The Power switch on this unit will not completely shut off all power from AC outlet. Since the power cord serves a nect device for the unit, you will need to unplug it from the AC outlet to shut down all power. Therefore, make sure the unit has been installed so that the power cord can be easily unplugged from AC outlet in case of an accident. To avoid fire hazard, the power cord should also be unplugged from the AC outlet when left unused for a long period of time (for example, when on vacation).

27) CAUTON: TO PREVENT ELECTRIC SHOCK, DO NOT USE THIS PLUG WITH A RECEPTACLE OR OTHER OUTLET UNLESS THE BLADES CAN BE FULLY INSERTED TO PREVENT BLADE EXPOSURE. 28) CAUTION: USE WITH OTHER STAND MAY RESULT IN INSTABILITY POSSIBLY CAUSING INJURY

29) CAUTION: DANGER OF EXPLOSION IF BATTERY IS NCORRECTLY REPLACED. REPLACE ONLY WITH THE SAME OR FOUIVALENT TYPE

30) CAUTION: This LCD TV is for use only with the following optional accessory. Use with any other type of optional accessories may cause instability which could result in the

possibility of injury. (All of the following accessories are manufactured by Panasonic Wall-hanging bracket: TY-WK3L2RW

Always be sure to ask a qualified technician to carry out set-up

Corporation)

NOTE: • This equipment is designed to operate in North America and other countries where the broadcasting system and AC house current are exactly the same as in North America. • Contains Mercury, Dispose According to Local, State or Enderth area

Contains Mercury, Dispose 1. Federal Laws This product has a fluorescent lamp that contains mercury. Disposal may be regulated in your community due to environmental considerations. For disposal or recycling information, please visit Panasonic website: http://www. panasonic.com/environmental or call 1-888-769-0149.

FCC STATEMENT

This equipment has been tested and found to comply with the limits for a Class B digital device, pursuant to Part 15 of the FCC Rules. These limits are designed to provide reasonable protection against harmful interference in a residential installation. This equipment

generates, uses and can radiate radio frequency energy and, if not installed and used in accordance with the instructions, may cause harmful interference to radio communications. However, there is no guarantee that interference will not occur in a particular installation. If this equipment does cause harmful interference to radio or television reception, which can be determined by turning the equipment of each the user is ensured to the accurate and the accurate of the second radio or television reception, which can be determined by turning the equipment off and on, the user is encouraged to try to correct the interference by one or more of the following measures

 Reorient or relocate the receiving antenna.
 Increase the separation between the equipment and receive Connect the equipment into an outlet on a circuit different from that to which the receiver is connected.

 Consult the dealer or an experienced radio/TV technician for help. This device complies with Part 15 of the FCC Rules. Operation is subject to the following two conditions: (1) This device may not cause harmful interference, and (2) this device must accept any interference FCC Caution: To assure continued compliance, follow the attached installation instructions and use only

shelded interface cables when connecting to compute or peripheral devices. Any changes or modifications not expressly approved by Panasonic Corp. of North America could void the user's authority to operate this FCC Declaration of Conformity Models: TC-L32C5 / TC-L32C5X / TC-32LC54 / TC-L3252C

TC-L42U5 / TC-L42U5X Panasonic Corporation of North America One Panasonic Way, Secaucus, NJ 07094

Panasonic Consumer Marketing Company of

1-877-95-VIERA (958-4372) products@panasonic.co

CEA CHILD SAFETY NOTICES

WARNING

Flat panel displays are not always supported on the proper stands or installed according to the manufacturer's recommendations. Flat panel displays that are inappropriately situated on dressers, bookcases, shelves, desks, speakers, chests or carts may fall over and may cause personal injury or even death. The consumer electronics industry (of which Panasonic

is a member) is committed to making home entertainment enjoyable and safe. To prevent personal iniury or death, be re to follow the following safety guidel UNE INTO SAFETY One size does NOT fit all. Follow the manufacturer's

dations for the safe installation and use of your

- flat panel display. Carefully read and understand all enclosed instructions for proper use of this product.
- Don't allow children to climb on or play with furniture and Don't place flat panel displays on furniture that can easily
- be used as steps, such as a chest of drawers. Remember that children can become excited while watching a program, especially on "larger than life" flat panel displays. Care should be taken to install the display where
- it cannot be pushed, pulled over, or knocked down Care should be taken to route all cords and cables
- connected to the flat panel display so that they cannot be pulled or grabbed by curious children. WALL MOUNTING: IF YOU DECIDE TO WALL MOUNT YOUR
- FLAT PANEL DISPLAY, ALWAYS: Use a mount that has been recommended by the display
- ufacturer and/or listed by an independent laboratory (such as UL. CSA. ETL). llow all instructions supplied by the display and wall mount
- manufacturers. If you have any doubts about your ability to safely install your flat
- panel display, contact your retailer about professional instal Make sure the wall where you are mounting the display is appropriate. Some wall mounts are not designed to be mounted to walls with steel studs or old cinder block construction. If you
- are unsure, contact a professional installer. A minimum of two people are required for installation. Flat panel displays can be heavy
- Panasonic recommends that a qualified installer perform the vall-mount installation

The American Academy of Pediatrics discourages media viewing for children younger than two years. For more details see www.aap.org.





Set-up

Fix securely with assembly screws (A. (Total 4 screws)
 Tighten screws firmly.



WARNING

Do not disassemble or modify the pedestal Otherwise the TV may fall over and become damaged, and 2 personal injury may result.

Limited Warranty (for U.S.A. and Puerto Rico only)

Panasonic Consumer Marketing Company of North America:

PANASONIC CORPORATION OF NORTH AMERICA One Panasonic Way Secaucus, New Jersey 07094 Panasonic LCD Televisions Limited Warranty

If your product does not work properly because of a defect in materials or workmanship. Panasonic Consumer Marketing Company of North America. (referred to as "the warrantor") will, for the length of the period indicated on the chart below, which starts with the date of original purchase ("warranty period"), at its option either (a) repair your product with new or refurbished parts, (b) replace it with a new or a refurbished equivalent value product, or (c) refund your purchase price. The decision to repair, replace or refund will be made by the warrantor.

TV CATEGORIES	PARTS	LABOR	SERVICE
to 46" (diagonal)	1 (ONE) YEAR	1 (ONE) YEAR	Carry-In
diagonal) and larger			On-Site

During the "Labor" warranty period there will be no charge for labor. During the "Parts" warranty period, there willbe no charge for parts. You must carryin your product or arrange for on-site service during the Limited warranty period. If non-rechargeable batteries are included, they are not warranted. This warranty only applies to products purchased and serviced in the United States or Puerto Rico. This warranty is extended only to the original purchaser of a new product which was not sold "as is". A purchase receipt or other proof of the original purchase date is required for warranty service.

For On-Site or Carry-In Service in the United States and Puerto Rico call 1-877-95-VIERA (1-877-958-4372)

On-site service where applicable requires clear, complete and easy access to the product by the authorized servicer and does not include removal or re-installation of an installed product. It is possible that certain on-site repairs will not be completed on-site, but will require that the product or parts of the product, at the servicer's discretion be removed for shop diagnosis and/or repair and then returned.

This warranty ONLY COVERS failures due to defects in materials or workmanship, and DOES NOT COVER normal wear and tear or cosmetic damage, nor does it cover markings or retained images on the LCD panel resulting from viewing fixed images (including, among other things, non expanded standard 4:3 pictures on wide screen TV's, or onscreen data in a stationary and fixed location). The warranty ALSO DOES NOT COVER damages which occurred in shipment, or failures which are caused by products not supplied by the warrantor, or failures which result from accidents. misuse abuse neglect bug infestation mishandling misapplication alteration faulty installation set-up adjustments misadjustment of consumer controls, improper maintenance, power line surge, lightning damage, modification, or commercial use (such as in a hotel, office, restaurant, or other business), rental use of the product, service by anyone other than a Factory Service Center or other Authorized Servicer, or damage that is attributable

THERE ARE NO EXPRESS WARRANTIES EXCEPT AS LISTED UNDER "LIMITED WARRANTY COVERAGE".TH WARRANTOR IS NOT LIABLE FOR INCIDENTAL OR CONSEQUENTIAL DAMAGES RESULTING FROM THE USE OF THIS PRODUCT, OR ARISING OUT OF ANY BREACH OF THIS WARRANTY. (As examples, this excludes damages for lost time, cost of having someone remove or re-install an installed unit if applicable, or travel to and from the servicer. The items listed are

Limited Warranty (for Canada)

Panasonic Canada Inc. 5770 Ambler Drive, Mississauga, Ontario L4W 2T3

PANASONIC PRODUCT – LIMITED WARRANTY

Panasonic Canada Inc. warrants this product to be free from defects in material and workmanship under normal use and for a period as stated below from the date of original purchase agrees to, at its option either (a) repair your product with new or refurbished parts, (b) replace it with a new or a refurbished equivalent value product, or (c) refund your purchase price. The decision to repair, replace or refund

V (46" & over)	In-home service	One (1) year, parts (including panel) and labour.
V (under 46")	Carry-in service	One (1) year, parts (including panel) and labour.

In-home Service will be carried out only to locations accessible by roads and within 50 km of an authorized Panasonic service facility. In-home service requires clear, complete and easy access to the product by the Authorized Servicer and does not include removal or re-installation of an installed product. If removal is required to service the product, it will be at the discretion of the Servicer and in no event will Panasonic Canada Inc. or the Servicer be liable for any special, indirect or consequential damages.

This warranty is given only to the original purchaser, or the person for whom it was purchased as a gift, of a Panasonic brand product mentioned above sold by an authorized Panasonic dealer in Canada and purchased and used in Canada, which product was not sold "as is", and which product was delivered to you in new condition in the original packaging.

Caution

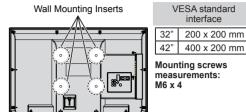
Do not use any pedestal other than that provided with this TV. • Otherwise the TV may fall over and become damaged, and personal injury may result. not use the pedestal if it becomes warped or physically

- If you use the pedestal when it is physically damaged
- personal injury may result. Contact your nearest Panasonic Dealer immediately.
- Dealer Infinediately. During set-up, make sure that all screws are securely tightened. If sufficient care is not taken to ensure screws are properly tightened during assembly, the pedestal will not be strong enough to support the TV, and it might fall over and become damaged, and personal injury may result.

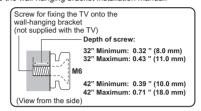
Wall Mounting (optional)

Use the screws that are threaded into the stand-mounting inserts on the back of your LCD TV to secure it to a Wall Mounting kit.

NOTE: Wall Mounting kit is not supplied. It is safe to use long screws for this product. When using long screws, the two bottom screws may come loose,But the top two will remain tight in place, so it will not fall off



Please contact your nearest Panasonic dealer to purchase the recommended wall-hanging bracket. For additional details, please refer to the wall-hanging bracket installation manual.



WARNING

- Customer assumes liability if mounting the unit themselves or if a Panasonic bracket is not used. Any damage resulting from not having a professional installer mount your unit will void your warranty. Always be sure to ask a qualified technician to perform any
- necessary set-up. Incorrect fitting may cause equipment to fall, resulting in injury and product damage.
 Do not mount the unit directly below ceiling lights (such as
- spotlights, floodlights or halogen lights) which typically give off high heat. Doing so may warp or damage plastic cabinet
- parts. Take care when fixing wall brackets to the wall. Always ensure that there are no electrical cables or pipes in the wall before hanging the bracket. When using an angled-type wall hanging bracket, please ensure that there is sufficient space for the connecting cables so that they do not press against the wall when the TV is tilted forward. For safety reasons, ren units no longer being used from their wall-mounted locations



Do not place any objects between the TV remote control sensor and remote control.

Volume up/dov

Changes the input mo

Connection Panels

HDMI[®] IN — The HDMI input terminal can be used

with only the following image signals: 480i, 480p, 720p,

AUDIO IN — Shared analog audio connection when

ANT/CABLE — Input that supports analog (NTSC) and

digital (ATSC) off-air antenna signals and analog and digital Cable TV (QAM) signals.

PC IN — For use when connecting a personal computer.

connecting an external Dolby Digital decoder, amplifier, A/V receiver, or home theater system with Coaxial audio input.

VIDEO IN / COMPONENT IN — These include standard

A/V connections. These are switched by AV input mode

need to subscribe to a cable TV service to enjoy viewing

DIGITAL AUDIO OUT — Coaxial audio output in Dolby

Digital or PCM (pulse-code modulation) format for

You may need to subscribe to a high-definition (HD) cable

The connection for high-definition can be done with the use of

When using a Cable box, external equipment and video cables shown in manual are not supplied with the TV.
 For additional assistance, visit us at:

TV controls/indicators

USB Port — To access JPEG or MP3 files.

an HDMI or Component Video cable.

www.panasonic.com/help

Front of the TV

HENTI AV IN

1080i, and 1080p.

their programming.

6

using PC or HDMI/ DVI inputs.

3

IN ORDER TO BE ELIGIBLE TO RECEIVE WARRANTY SERVICE HEREUNDER, A PURCHASE RECEIPT OR OTHER PROOF OF DATE OF ORIGINAL PURCHASE, SHOWING AMOUNT PAID AND PLACE OF PURCHASE IS REQUIRED LIMITATIONS AND EXCLUSIONS

This warranty ONLY COVERS failures due to defects in materials or workmanship, and DOES NOT COVER normal wear and tear or cosmetic damage. The warranty ALSO DOES NOT COVER damages which occurred in shipment, or failures which are caused by products not supplied by Panasonic Canada Inc., or failures which result from accidents, misuse, abuse, neglect, mishandling, misapplication, alteration, faulty installation, set-up adjustments, misadjustment of consumer controls, improper maintenance, power line surge, lightning damage, modification, introduction of sand, humidity or liquids, commercial use such as hotel, office, restaurant, or other business or rental use of the product, or service by anyone other than a Authorized Servicer, or damage that is attributable to acts of Goc Dry cell batteries are also excluded from coverage under this warranty.

THIS EXPRESS, LIMITED WARRANTY IS IN LIEU OF ALL OTHER WARRANTIES, EXPRESS OR IMPLIED, INCLUDING ANY IMPLIED WARRANTIES OF MERCHANTABILITY AND FITNESS FOR A PARTICULAR PURPOSE. IN NO EVENT WILL PANASONIC CANADA INC. BE LIABLE FOR ANY SPECIAL, INDIRECT OR CONSEQUENTIAL DAMAGES RESULTING FROM THE USE OF THIS PRODUCT OR ARISING OUT OF ANY BREACH OF ANY EXPRESS OR IMPLIED WARRANTY. (As examples, this warranty excludes, damages for lost time, travel to and from the Authorized Servicer, loss of or damage to media or images, data or other memory or recorded content. This list of items is not exhaustive, but for illustration only.)

n certain instances, some jurisdictions do not allow the exclusion or limitation of incidental or consequential damages, or the exclusion of implied warranties, so the above limitations and exclusions may not be applicable. This warranty gives you specific legal rights and you may have other rights which vary depending on your province or territory. WARRANTY SERVICE

For product operation and information assistance, please contacts

Our Customer Care Centre: 1-800 #: 1-866-330-0014

or visit our website: concierge.panasonic.ca

For product repairs, please contact Viera Customer Care Agent using the above contact info.

IF YOU SHIP THE PRODUCT TO A SERVICENTRE Carefully pack and send prepaid, adequately insured and preferably in the original carton.

Customer Services Directory	Accessory Purchases
(for U.S.A. and Puerto Rico)	(United States and Puerto Rico)
Obtain Product Information and Operating Assistance; locate your nearest Dealer or Service Center; purchase Parts and Accessories; or make Customer Service and Literature requests by visiting our Web Site at: http://www.panasonic.com/help or, contact us via the web at: http://www.panasonic.com/contactinfo You may also contact us directly at: 1-877-95-VIERA (958-4372) Monday-Friday 9 am-9 pm; Saturday-Sunday 10 am-7 pm, EST. For hearing or speech impaired TTY users, TTY: 1-877- 833-8855	Purchase Parts, Accessories and Instruction Books on line for all Panasonic Products by visiting our Web Site at: http://www.pstc.panasonic.com or, send your request by E-mail to: npcparts@us.panasonic.com You may also contact us directly at: 1-800-332-5368 (Phone) 1-800-237-9080 (Fax Only) (Monday - Friday 9 am to 9 pm, EST.) Panasonic National Parts Center 20421 84th Ave. S., Kent, WA 98032 (We Accept Visa, MasterCard, Discover Card, and American Express) ■ For hearing or speech impaired TTY users, TTY: 1-866- 605-1277

This product incorporates the following software or technology (1) the software based in part on the work of the Independent JPEG Group, (2) the software developed by the FreeType Project, (3) open sourced software other than the software licensed under the GPL and/or LGPL. For the software categorized as (3), please refer to the applicable license terms included in the "Setup" menu on product

Panasonic Consumer Marketing Company of North America,

© 2012 Panasonic Corporation of North America. Todos los Derechos Reservados

Division of Panasonic Corporation of North America

© 2012 Panasonic Corporation of North America. All Rights Reserve

Customer's Record

The model number and serial number of this product can be found on its back cover. You should note this serial number in the space tain this book, plus your purchase receipt, as a permanent record of your purchase to aid in identification in the event of theft or loss, and for Warranty Service purposes.

El modelo y el número de serie de este producto se encuentran en su panel posterior. Deberá anotarlos en el espacio provisto a continuación y guardar este manual, más el recibo de su compra, como prueba permanente de su adquisición, para que le sirva de ayuda al

identificarlo en el caso de que le sea sustraído o lo pierda, y también para disponer de los servicios que le ofrece la garantía.

Serial Numbe

Número de serie

Panasonic Canada Inc.

M0212-0

7

5770 Ambler Drive

Mississauga, Ontario

L4W 2T3 CANADA

Printed in China

Impreso en China

Model Number Anotación del cliente

One Panasonic Way, Secaucus

New Jersey 07094 U.S.A.

Modelo