Panasonic

LUMIX S5IIX

Owner's Manual <Quick Start Guide> Digital Camera DC-S5M2X

Please read these instructions carefully before using this product, and save this manual for future use.

Refer to "Owner's Manual <Complete Guide>" (HTML format/ PDF format) for details about how to use the camera and notes on use. https://panasonic.jp/support/dsc/oi/S5M2X/index.html



If you have any questions, visit: Canada : www.panasonic.ca/english/suppor

Panasonic Canada Inc. 5770 Ambler Drive, Mississauga, Ontario L4W 2T3 www.panasonic.com © Panasonic Entertainment & Communication Co., Ltd. 2023

PP Printed in China

DVQX2378ZA F0323NT0

Dear Customer,

Thank you for choosing Panasonic!

You have purchased one of the most sophisticated and reliable products on the market today. Used properly, we're sure it will bring you and your family years of enjoyment. Please take time to fill in the information below. The serial number is on the tag located on the underside of your camera. Be sure to **retain this manual** as your convenient camera information source.

Date of Purchase	Dealer Phone No.	
Dealer Purchased From	Model No.	
Dealer Address	Serial No.	

Please note that the actual controls and components, menu items, etc. of your Digital Camera may look somewhat different from those shown in the illustrations in this Owner's Manual.

Information for Your Safety

WARNING:

- To reduce the risk of fire, electric shock or product damage,
- Do not expose this unit to rain, moisture, dripping or splashing.
- Use the recommended accessories
- Do not remove covers.
- Do not repair this unit by yourself. Refer servicing to qualified service personnel

The socket outlet shall be installed near the equipment and shall be easily accessible.

Product identification marking

Product	Location
Digital camera	Bottom

THE FOLLOWING APPLIES ONLY IN CANADA.

How to Display Certification and Compliance Information			
Certification and compliance information for this camera can be viewed on the menu			
screen.			
1	1 Select the 🔏 [Others] tab of the 🗲 [Setup] menu.		
2			
CAN ICES-003(B) / NMB-003(B) Contains IC : 772C-LBEE5ZZ1PJ			

This device contains licence-exempt transmitter(s)/receiver(s) that comply with Innovation, Science and Economic Development Canada's licence-exempt RSS(s). Operation is subject to the following two conditions:

(1) This device may not cause interference.

(2) This device must accept any interference, including interference that may cause undesired operation of the device.

5150-5350 MHz band is restricted to indoor operations only.

The available scientific evidence does not show that any health problems are associated with using low power wireless devices. There is no proof, however, that these low power wireless devices are absolutely safe. Low power Wireless devices emit low levels of radio frequency energy (RF) in the microwave range while being used. Whereas high levels of RF can produce health effects (by heating tissue), exposure of low-level RF that does not produce heating effects causes no known adverse health effects. Many studies of low-level RF exposures have not found any biological effects. Some studies have suggested that some biological effects might occur, but such findings have not been confirmed by additional research. DC-S5M2X (HMN is 1PJ2201) has been tested and found to comply with ISED radiation exposure limits set forth for an uncontrolled environment and meets RSS-102 of the ISED radio frequency (RF) Exposure rules.

About the battery pack

CAUTIO	N
Battery pa	ick (Lithium ion battery pack)
Use the	specified unit to recharge the battery pack.
• Do not u	use the battery pack with equipment other than the specified unit.
• Do not g	yet dirt, sand, liquids, or other foreign matter on the terminals.
• Do not t	ouch the plug terminals $(+ \text{ and } -)$ with metal objects.
• Do not o	lisassemble, remodel, heat or throw into fire.
If any elec	trolyte should come into contact with your hands or clothes, wash it off
thoroughly	/ with water.
If any elec	trolyte should come into contact with your eyes, never rub the eyes. Rinse eyes
thoroughly	/ with water, and then consult a doctor.

CAUTION

- Danger of explosion if battery is incorrectly replaced. Replace only with the type recommended by the manufacturer.
- When disposing of the batteries, please contact your local authorities or dealer and ask for the correct method of disposal.

• Do not heat or expose to flame.

- Do not leave the battery(ies) in a car exposed to direct sunlight for a long period of time with doors and windows closed.
- Do not expose to low air pressure at high altitudes.
- Do not expose to extremely low air pressure, as this may result in explosions or leakage of flammable liquids and gases.

Warning

Risk of fire, explosion and burns. Do not disassemble, heat above $60 \degree C$ (140 $\degree F$) or incinerate.

■ About the AC adaptor (supplied)

CAUTION!

- To reduce the risk of fire, electric shock or product damage,
- Do not install or place this unit in a bookcase, built-in cabinet or in another

confined space. Ensure this unit is well ventilated.

• The AC adaptor is in the standby condition when the mains plug is connected. The primary circuit is always "live" as long as the mains plug is connected to an electrical outlet.

AC adaptor

- This AC adaptor operates on AC between 110 V and 240 V.
- In the U.S.A. and Canada, the AC adaptor must be connected to a 120 V AC power supply only.
- When connecting to an AC supply outside of the U.S.A. or Canada, use a plug adaptor to suit the AC outlet configuration.

• Do not use any other USB connection cables except the one supplied with the camera or the Battery Charger (DMW-BTC15: optional).

- Always use a genuine Panasonic Shutter Remote Control (DMW-RS2: optional).
- Always use a genuine Panasonic Tripod Grip (DMW-SHGR1: optional).
- Use a Premium High Speed HDMI cable (Type A-Type A plug, up to 1.5 m (4.9 feet) long).
- Do not use the headphone cables with the length of 3 m (9.8 feet) or more.
- Do not use the stereo microphone cables with the length of 3 m (9.8 feet) or more.

Keep the hot shoe cover out of reach of children to prevent swallowing.

- Keep the cover for the battery grip connector out of reach of children to prevent swallowing.
- Keep the memory card out of reach of children to prevent swallowing.
- Excessive sound pressure from earphones and headphones can cause hearing loss.
 When using an AC adaptor, ensure that the Panasonic DC Coupler (DMW-DCC17: optional)
- and AC Adaptor (DMW-AC10PP: optional) are used. • Always use a genuine Panasonic AC Adaptor (DMW-AC10PP: optional).

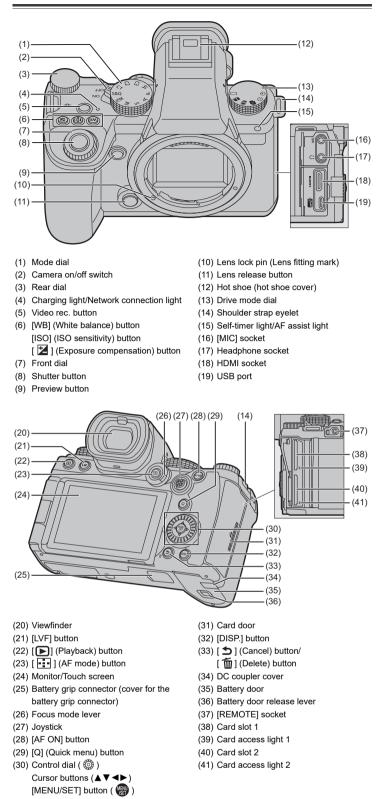
Standard Accessories

Battery pack	Body cap ^{*1}
DMW-BLK22	1HE1MC891Z
AC adaptor	Hot shoe cover ^{*1}
VSK0815F	DVYE1121Z
USB connection cable	Cover for the battery grip connector*1
K1HY24YY0026	SKF0145K
Shoulder strap	
DVPW1031Z	
Interchangeable lens "LUMIX S 2	20-60mm F3.5-5.6" ^{*2, 3}
S-R2060	
Lens hood	Lens rear cap ^{⁺4}
1ZE4SR2060Z	RGE1Z276Z
Lens cap ^{*4}	
CGE1Z293Z	
Interchangeable lens "LUMIX S &	50mm F1.8" ^{*3, 5}
S-S50	
Lens hood	Lens rear cap ^{*4}
1ZE2SS50Z	RGE1Z276Z
Lens cap ^{*4}	

CGE1Z293Z

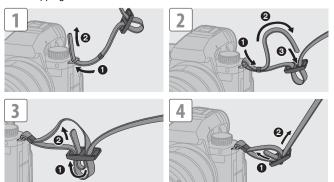
- *1 This is attached to the camera at the time of purchase
- *2 This is supplied with Lens Kit DC-S5M2XK.
- *3 This is supplied with Double Lens Kit DC-S5M2XW.
- *4 This is attached to the lens at the time of purchase.
- *5 This is supplied with Lens Kit DC-S5M2XC.
- If any accessories are lost, customers in Canada should visit our support page at <u>www.panasonic.ca/english/support</u> for further information about obtaining replacement parts.

Names of Important Parts



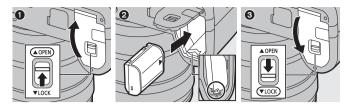
Attaching a Shoulder Strap

Attach a shoulder strap to the camera with the following procedure to prevent it from dropping.



Charging the Battery

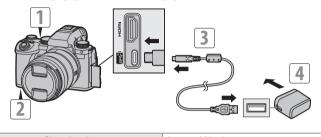
- Set the camera on/off switch to [OFF].
- 2 Insert the battery into the camera.



Connect the camera USB port and the AC adaptor using the USB connection cable.

Connect the AC adaptor to an electrical outlet.

• The charging light turns red and charging begins. The charging light turns off when charging is complete.



Charging time Approx. 220 min

• Using the camera body and the supplied AC adaptor.

- The battery that can be used with the camera is DMW-BLK22. (As of April 2023)
- Always use genuine Panasonic batteries (DMW-BLK22).
- If you use other batteries, we cannot guarantee the quality of this product.
- For charging, use this camera or the Battery Charger (DMW-BTC15: optional) and the items supplied with them.
- Do not use any other AC adaptors except the one supplied with the camera or the Battery Charger (DMW-BTC15: optional).
- Even when the camera on/off switch is set to [OFF] thus turning the camera off, it consumes power.

When the camera will not be used for a long time, remove the power plug from the electrical outlet in order to save power.

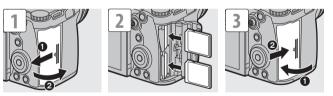
Inserting Cards (Optional)

You can use SD memory cards with this camera.

 For information on memory cards with confirmed operation, check the following support site:

https://panasonic.jp/support/global/cs/dsc/connect/index.html (English only)





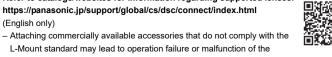
- Match the orientation of the cards as shown in the figure and then insert them firmly until they click.
- To remove a card, confirm that the corresponding card access light has turned off, push the card until it clicks, then pull the card out straight.
- · Format the cards with the camera before use
- $\bigoplus \rightarrow [\checkmark] \rightarrow [\land] \rightarrow [\land] \rightarrow \text{Select [Card Format]}$

Attaching a Lens

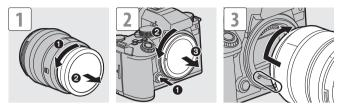
The lens mount of this camera is compliant with the L-Mount standard of Leica Camera AG

- · Refer to catalogs/websites for information regarding supported lenses. https://panasonic.jp/support/global/cs/dsc/connect/index.html (English only)

camera



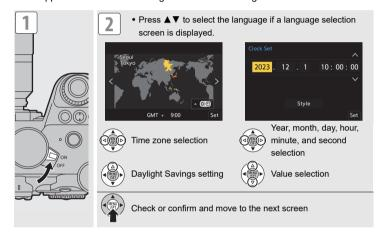
If a failure or malfunction occurs due to this cause, the warranty will be void



When removing the lens or body cap, rotate while pressing the lens release butto

Setting the Clock (When Turning On for the First Time)

When you turn the camera on for the first time, a screen to set the time zone and clock appears. Follow the message to make the settings.

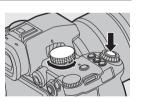


Taking Pictures

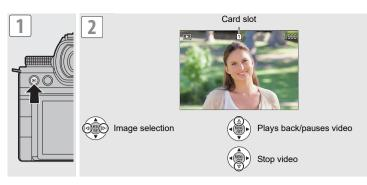
- Rotate the mode dial to select the recording mode ([iA]/[P]/[A]/[S]/[M]).
- **2** Press the shutter button halfway (press it gently) to focus.
- **3** Press the shutter button fully (press it further) to take pictures.

Recording Videos

- **1** Rotate the mode dial to select the recording mode.
- 2 Press the video rec. button to start recording.
- **3** Press the video rec. button again to end recording.



Playing Back Images



Cautions for Use

Firmware of Your Camera/Lens

Firmware updates may be provided in order to improve camera capabilities or to add functionality.

• For the latest information on the firmware or to download/update the firmware, visit the following support site: https://panasonic.jp/support/global/cs/dsc/download/index4.html (English only)



Splash Resistant is a term used to describe an extra level of protection this camera offers against exposure to a minimal amount of moisture, water or dust. Splash Resistant does not guarantee that damage will not occur if this camera is subjected to direct contact with water

In order to minimize the possibility of damage please be sure the following precautions are taken:

- Splash Resistant works in conjunction with the lenses that were specifically designed to support this feature
- Securely close the doors contact points cover etc.

- When the lens or cap is removed or a door is open, do not allow sand, dust, and moisture to enter inside

- If liquid gets on the camera, wipe it off with a dry soft cloth.

Be Sure to Perform Trial Recording in Advance

Be sure to perform trial recording in advance to check that recording can be performed normally

Please note that compensation cannot be provided in the event that recording could not be performed due to a problem with the camera or a card.

Be Careful with Regard to Copyrights

Under copyright law, you may not use the images and audio you have recorded without the permission of the copyright holder

The camera

Keep this unit as far away as possible from electromagnetic equipment (such as microwave ovens, TVs, video games etc.).

• If you use this unit on top of or near a TV, the pictures and/or sound on this unit may be disrupted by electromagnetic wave radiation

 Do not use this unit near cell phones because doing so may result in noise adversely affecting the pictures and/or sound

 Recorded data may be damaged, or pictures may be distorted, by strong magnetic fields created by speakers or large motors

· Electromagnetic wave radiation may adversely affect this unit, disturbing the pictures and/or sound

• If this unit is adversely affected by electromagnetic equipment and stops functioning properly, turn this unit off and remove the battery or disconnect AC adaptor. Then reinsert the battery or reconnect AC adaptor and turn this unit on.

Do not use this unit near radio transmitters or high-voltage lines.

• If you record near radio transmitters or high-voltage lines, the recorded pictures and/or sound may be adversely affected.

♦ Wi-Fi[®] Function

Use of the Wi-Fi function of the camera is presumed to be in countries where it is sold.

There is the risk that the camera violates the radio wave regulations if used in countries other than those where it is sold, and Panasonic takes no responsibility for any violations.

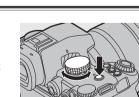
- Please be advised that Panasonic is not liable for any damage directly or indirectly caused by use or malfunction of this product.
- Please be advised that Panasonic is not liable for any damage to data caused by this product.
- The external design and specifications of this product, as described in this document, may differ from the actual product due to improvements made

Main Specifications

The specifications are subject to change for performance enhancement.

Digital camera body (DC-S5M2X): Information for your safety

Power source:	9.0 V===	
Power consumption:	4.9 W (when recording with the monitor), 3.9 W (when playing	
-	back with the monitor)	
	[When using the interchangeable lens (S-R2060)]	
	5.0 W (when recording with the monitor), 4.0 W (when playing	
	back with the monitor)	
	[When using the interchangeable lens (S-S50)]	
Туре		
Туре	Digital Single Lens Mirrorless camera	
Lens mount	Leica Camera AG L-Mount	
Recording media	SD memory card / SDHC memory card / SDXC memory card	
mage sensor		
Image sensor	35 mm full-frame (35.6 mm×23.8 mm) CMOS sensor, a total of 25,280,000 pixels, primary color filter	
Effective number of	24,200,000 pixels	
pixels of the camera		
Viewfinder		
Туре	Aspect ratio 4:3, 0.5 inches, approx. 3,680,000 dots, organic EL (OLED) live view viewfinder	
Magnification	Approx. 0.78× (-1.0 m ⁻¹ 50 mm at infinity, with aspect ratio set to [3:2])	
Monitor		
Туре	Aspect ratio 3:2, 3.0 inches, approx. 1,840,000 dots monitor, capacitive touch screen	
nterface		
USB	USB Type-C [®] , SuperSpeed USB 10Gbps (USB 3.2 Gen 2)	
	Supports USB Power Delivery (9.0 V/3.0 A)	
	Output: DC 5 V, 900 mA	
HDMI	НОМІ Туре А	
[REMOTE]	Ø2.5 mm jack	
[MIC]	Ø3.5 mm stereo mini jack	
Headphones	Ø3.5 mm stereo mini jack	
External dimensions / M	lass (Weight)	
External dimensions	Approx. 134.3 mm (W)×102.3 mm (H)×90.1 mm (D)	
	(5.29" (W)×4.03" (H)×3.55" (D))	
	(excluding the projecting parts)	
Mass (Weight)	Approx. 740 g/1.64 lb (camera body, with battery and one card) Approx. 657 g/1.45 lb (only camera body)	
Operating environment		
Recommended operating temperature	0 °C to 40 °C (32 °F to 104 °F)	
Permissible relative	10 %RH to 80 %RH	
Permissible relative		
humidity		
humidity		
	IEEE 802.11a/b/g/n/ac (standard wireless LAN protocol)	
humidity Wi-Fi Compliance standard Frequency range	IEEE 802.11a/b/g/n/ac (standard wireless LAN protocol) 2412 MHz to 2462 MHz (1 to 11ch)	
humidity Wi-Fi Compliance standard Frequency range used (central	IEEE 802.11a/b/g/n/ac (standard wireless LAN protocol) 2412 MHz to 2462 MHz (1 to 11ch) 5180 MHz to 5320 MHz (36/40/44/48/52/56/60/64ch)	
humidity Wi-Fi Compliance standard Frequency range used (central frequency)	IEEE 802.11a/b/g/n/ac (standard wireless LAN protocol) 2412 MHz to 2462 MHz (1 to 11ch) 5180 MHz to 5320 MHz (36/40/44/48/52/56/60/64ch) 5745 MHz to 5825 MHz (149/153/157/161/165ch)	
humidity Wi-Fi Compliance standard Frequency range used (central frequency) Encryption method	IEEE 802.11a/b/g/n/ac (standard wireless LAN protocol) 2412 MHz to 2462 MHz (1 to 11ch) 5180 MHz to 5320 MHz (36/40/44/48/52/56/60/64ch) 5745 MHz to 5825 MHz (149/153/157/161/165ch) Wi-Fi compliant WPA™ / WPA2™ / WPA3™	
humidity Wi-Fi Compliance standard Frequency range used (central frequency) Encryption method Access method	IEEE 802.11a/b/g/n/ac (standard wireless LAN protocol) 2412 MHz to 2462 MHz (1 to 11ch) 5180 MHz to 5320 MHz (36/40/44/48/52/56/60/64ch) 5745 MHz to 5825 MHz (149/153/157/161/165ch)	
humidity Wi-Fi Compliance standard Frequency range used (central frequency) Encryption method Access method Bluetooth®	IEEE 802.11a/b/g/n/ac (standard wireless LAN protocol) 2412 MHz to 2462 MHz (1 to 11ch) 5180 MHz to 5320 MHz (36/40/44/48/52/56/60/64ch) 5745 MHz to 5825 MHz (149/153/157/161/165ch) Wi-Fi compliant WPA™ / WPA2™ / WPA3™	
humidity Wi-Fi Compliance standard Frequency range used (central frequency) Encryption method Access method	IEEE 802.11a/b/g/n/ac (standard wireless LAN protocol) 2412 MHz to 2462 MHz (1 to 11ch) 5180 MHz to 5320 MHz (36/40/44/48/52/56/60/64ch) 5745 MHz to 5825 MHz (149/153/157/161/165ch) Wi-Fi compliant WPA™ / WPA2™ / WPA3™	



AC adaptor (Panasonic VSK0815F):

Information for your safety

Input:	110 V–240 V ~ 50/60 Hz 0.25 A	
Output:	5.0 V=== 1.8 A	
Operating temperature:	0 °C to 40 °C (32 °F to 104 °F)	

Battery pack (lithium-ion) (Panasonic DMW-BLK22):

Information for your safety

,	,
Voltage/capacity:	7.2 V / 2200 mAh

The symbols on this product (including the accessories) represent the following:

AC DC

Class II equipment (The construction of the product is double-insulated.)

Trademarks and Licenses

- L-Mount is a trademark or registered trademark of Leica Camera AG.
- SDXC Logo is a trademark of SD-3C, LLC. The terms HDMI and HDMI High-Definition Multimedia Interface, and the HDMI Logo are trademarks or registered trademarks of HDMI Licensing Administrator, Inc. in the United States and other countries.
- USB Type-C[®] and USB-C[®] are registered trademarks of USB Implementers Forum.
- The USB Type-C[®] Charging Trident Logos are trademarks of USB Implementers Forum, Inc.
- The SuperSpeed USB 10Gbps Trident Logo is a registered trademark of USB Implementers Forum, Inc.
- QuickTime and the QuickTime logo are trademarks or registered trademarks of Apple Inc., used under license therefrom
- The Bluetooth[®] word mark and logos are registered trademarks owned by Bluetooth SIG, Inc. and any use of such marks by Panasonic Holdings Corporation is under license. Other
- trademarks and trade names are those of their respective owners • "Wi-Fi®" is a registered trademark of Wi-Fi Alliance®.
- "WPA™", "WPA2™", and "WPA3™" are trademarks of Wi-Fi Alliance[®]
- QR Code is a registered trademark of DENSO WAVE INCORPORATED.
- Other names company names product names mentioned in this document are trademarks or registered trademarks of the companies concerned.

At least three (3) years from delivery of this product. Panasonic will give to any third party who contacts us at the contact information provided below, for a charge no more than our cost of physically performing source code distribution, a complete machine-readable copy of the corresponding source code covered under GPL V2.0 or LGPL V2.1, as well as the respective copyright notice thereof.

Contact Information: oss-cd-request@gg.jp.panasonic.com

The source code and the copyright notice are also available for free in our website below. https://panasonic.net/cns/oss/index.html

This product is licensed under the AVC Patent Portfolio License for the personal use of a consumer or other uses in which it does not receive remuneration to (i) encode video in compliance with the AVC Standard ("AVC Video") and/or (ii) decode AVC Video that was encoded by a consumer engaged in a personal activity and/or was obtained from a video provider licensed to provide AVC Video. No license is granted or shall be implied for any other use. Additional information may be obtained from MPEG LA, L.L.C. See http://www.mpegla.com

For the U.S.A. and Canada only



A lithium ion battery that is recyclable powers the product you have purchased. Please call 1-800-8-BATTERY for information on how to recycle this battery.



Panasonic Canada Inc.

5770 Ambler Drive, Mississauga, Ontario L4W 2T3

PANASONIC PRODUCT – LIMITED WARRANTY

Panasonic Canada Inc. warrants this product to be free from defects in material and workmanship under normal use and for a period as stated below from the date of original purchase agrees to, at its option either (a) repair your product with new or refurbished parts, (b) replace it with a new or a refurbished equivalent value product, or (c) refund your purchase price. The decision to repair, replace or refund will be made by Panasonic Canada Inc.

Digital Camera	One (1) year, parts and labour
Digital Camera Peripherals	One (1) year, parts and labour
Digital Camera Accessories	Ninety (90) days, parts and labour

This warranty is given only to the original purchaser, or the person for whom it was purchased as a gift, of a Panasonic brand product mentioned above sold by an authorized Panasonic dealer in Canada and purchased and used in Canada, which product was not sold "as is" and which product was delivered to you in new condition in the original packaging.

IN ORDER TO BE ELIGIBLE TO RECEIVE WARRANTY SERVICE HEREUNDER. A PURCHASE RECEIPT OR OTHER PROOF OF DATE OF ORIGINAL PURCHASE, SHOWING AMOUNT PAID AND PLACE OF PURCHASE IS REQUIRED

LIMITATIONS AND EXCLUSIONS

This warranty ONLY COVERS failures due to defects in materials or workmanship, and DOES NOT COVER normal wear and tear or cosmetic damage. The warranty ALSO DOES NOT COVER damages which occurred in shipment, or failures which are caused by products not supplied by Panasonic Canada Inc., or failures which result from accidents, misuse, abuse, neglect, mishandling, misapplication, alteration, faulty installation, set-up adjustments, misadjustment of consumer controls, improper maintenance, improper batteries, power line surge, lightning damage, modification, introduction of sand, humidity or liquids, or rental use of the product, or service by anyone other than a Authorized Servicer, or damage that is attributable to acts of God.

Dry cell batteries, printer ink cartridge and paper are also excluded from coverage under this warrantv

Rechargeable batteries are warranted for ninety (90) days from date of original purchase.

THIS EXPRESS, LIMITED WARRANTY IS IN LIEU OF ALL OTHER WARRANTIES, EXPRESS OR IMPLIED, INCLUDING ANY IMPLIED WARRANTIES OF MERCHANTABILITY AND FITNESS FOR A PARTICULAR PURPOSE. IN NO EVENT WILL PANASONIC CANADA INC. BE LIABLE FOR ANY SPECIAL, INDIRECT OR CONSEQUENTIAL DAMAGES RESULTING FROM THE USE OF THIS PRODUCT OR ARISING OUT OF ANY BREACH OF ANY EXPRESS OR IMPLIED WARRANTY. (As examples, this warranty excludes damages for lost time, travel to and from the Authorized Servicer, loss of or damage to media or images, data or other memory or recorded content. This list of items is not exhaustive, but for illustration only.)

In certain instances, some jurisdictions do not allow the exclusion or limitation of incidental or consequential damages, or the exclusion of implied warranties, so the above limitations and exclusions may not be applicable. This warranty gives you specific legal rights and you may have other rights which vary depending on your province or territory.

WARRANTY SERVICE

For product operation, repairs and information assistance, please visit our Support page: www.panasonic.ca/english/support







